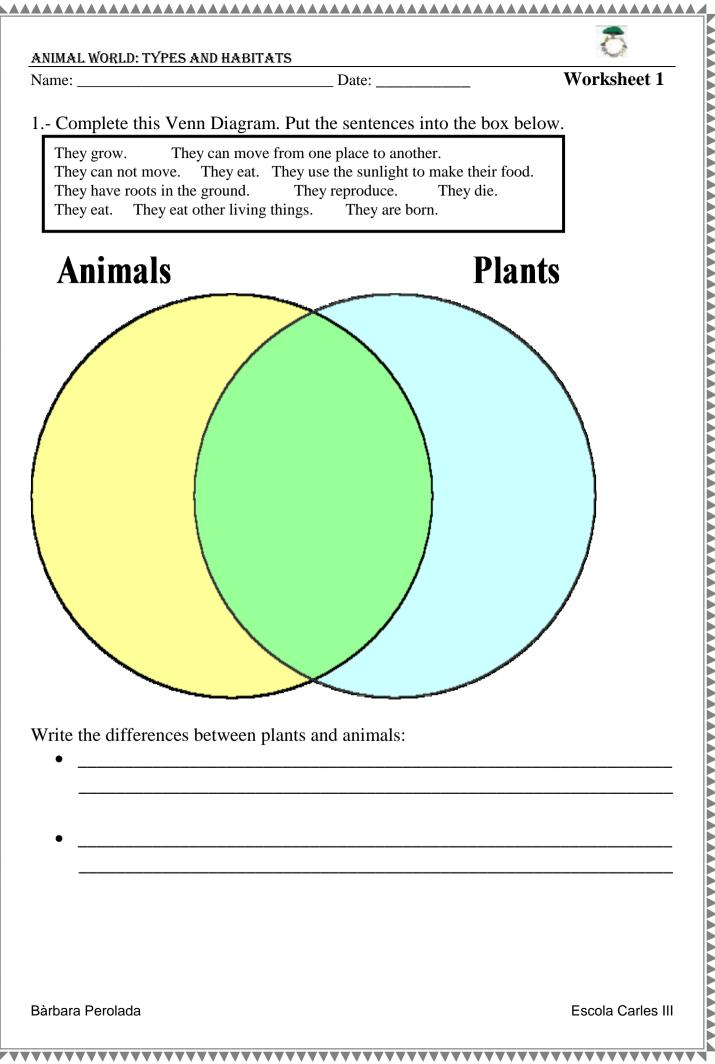
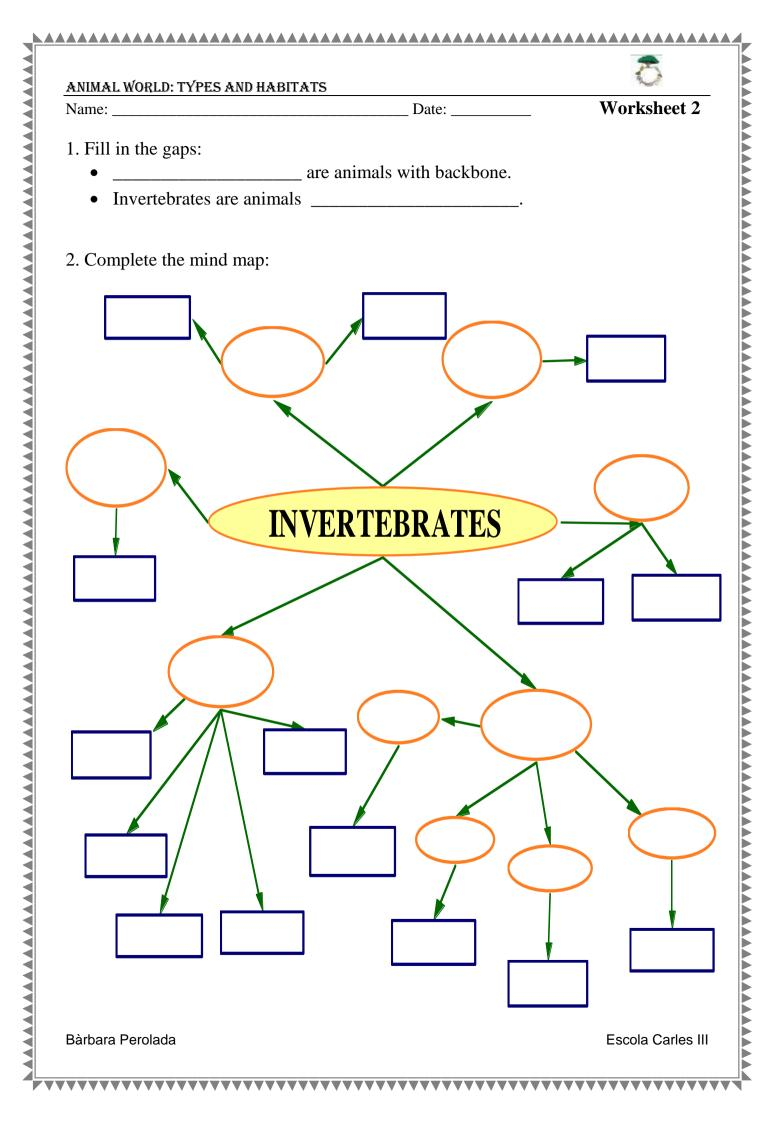


Bàrbara Perolada

Octubre-Desembre 2009





ANIMAL WORLD: TYPES AND HABITA		700
lame:	Date:	_ Worksheet 3
	Animal P	assport
Name:		
Group it belongs to: It belongs to the group.		
Appearance. What is the body like	e?	
Habitat. Where does it live?		
How does it live? How does it me	ove?	
	ANGUAGE SUPPORT	
<i>Appearance</i> : It's	/ It's got/It hasn't got.	
= =		
Habit	<i>tat:</i> It lives/ It's aquatic	al

Bàrbara Perolada

Escola Carles III



Name:

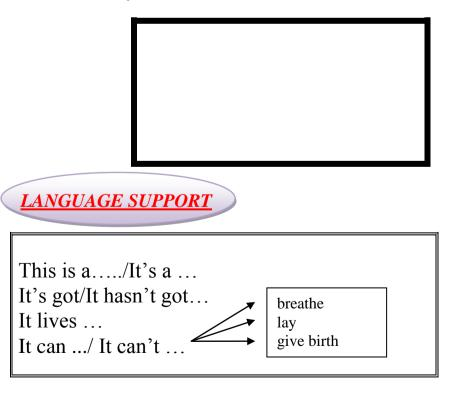
Date: ____

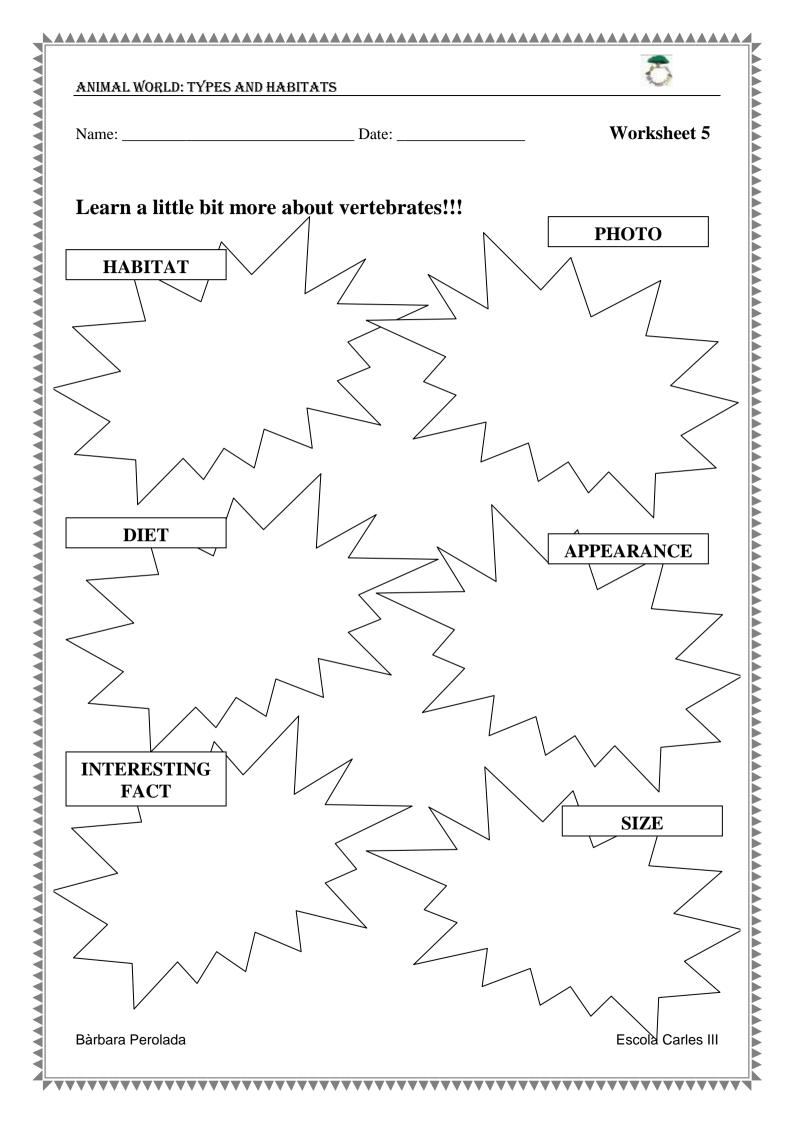
Worksheet 4

1. Complete this table by tickling the correct boxes.

	F i s h	A m p h i b i a n s	R e p t i l e s	M a m a l s	B i r d s
They change their appearance.					
They have a head, a trunk and limbs.					
They have a tail.					
They have scales.					
They have feathers.					
They have fur or hair.					
They breathe through gills.					
They breathe through lungs.					
They lay eggs.					
They give birth to live young.					

2. Create your own vertebrate and describe it.





1. What do you do to cope with different situations? What do aquatic birds do?

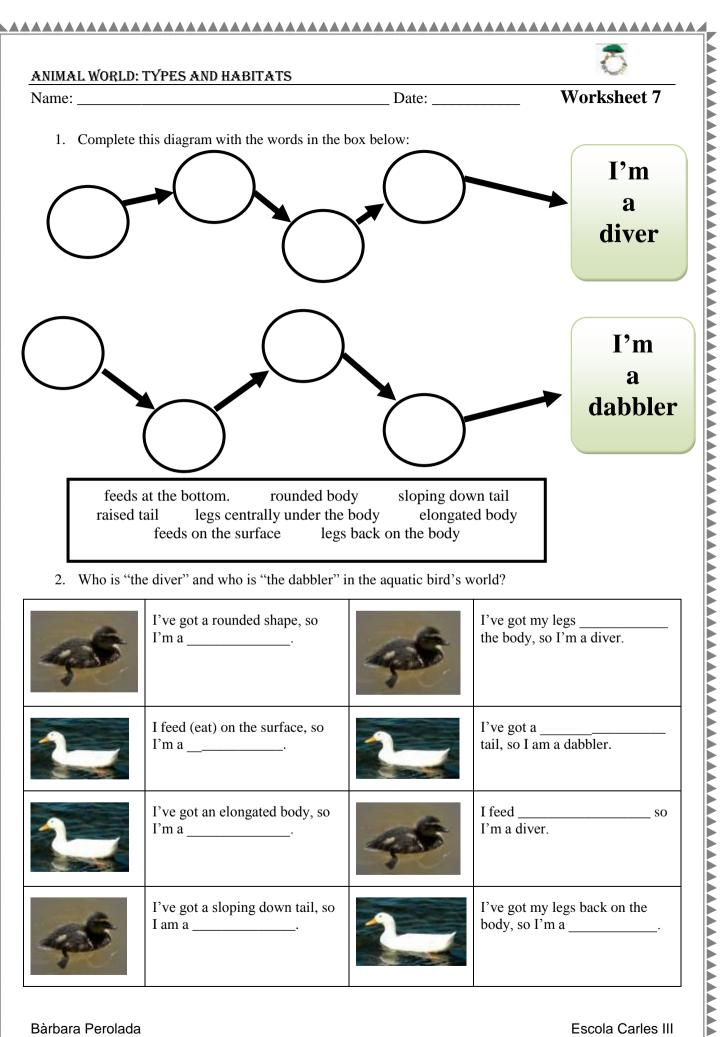
Date:





to protect you from the rain
to protect you from the sun
to protect you from the cold
to make a bed
to pick up small objects
to deal with the dark
to greet friends

C	r		i	i
	use put…on look for	to protect	me from them	the rain the sun the cold
I/	turnon		.to make a bee	d.
Aquatic birds	have		.to pick up sm	all objects.
-	send		.to deal with t	he dark.
	make		. to greet frier	nds.
	produce		-	
	take			



Bàrbara Perolada




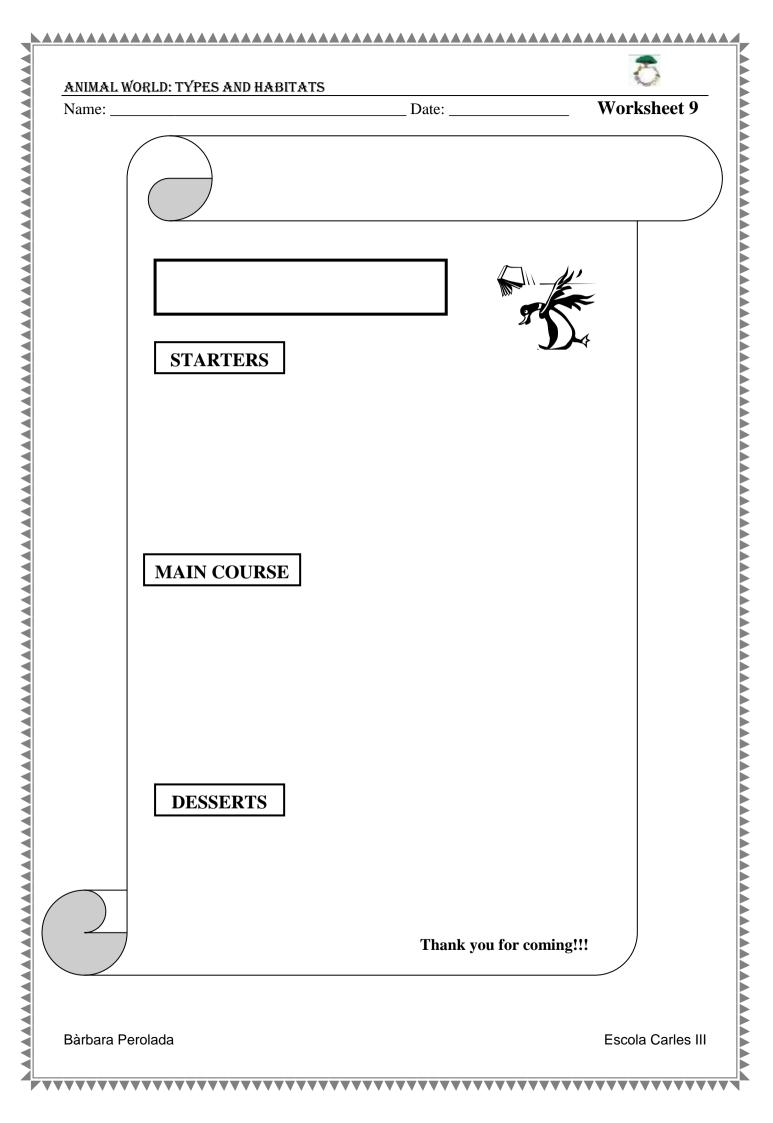
Name: _____

_____ Date: _____

Worksheet 8

1. What sort of food can aquatic birds get according to the way they move? Work in pairs and make up a menu taking into account these facts:

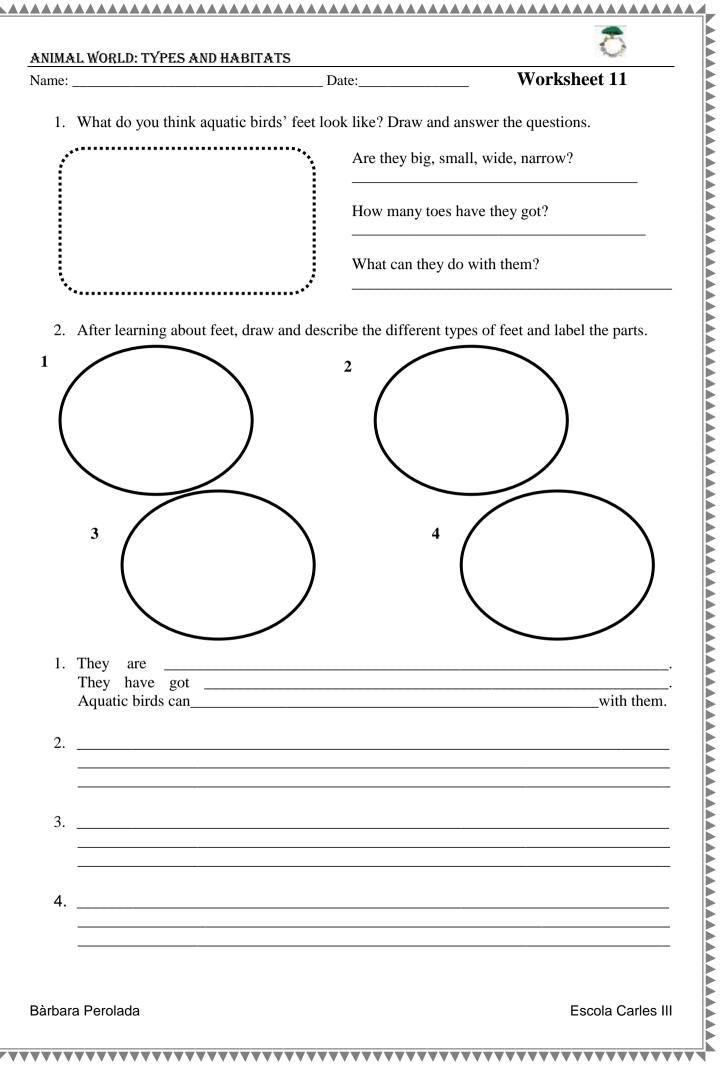


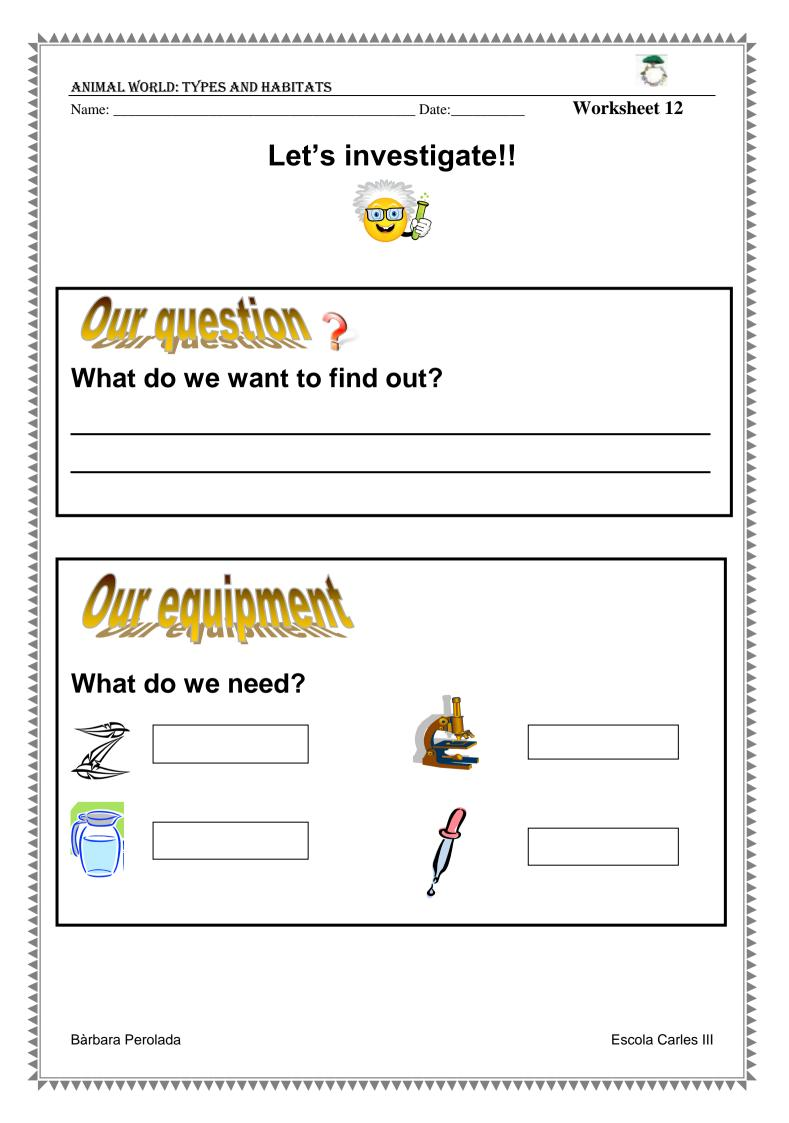


AMMAAAMOOLD		5
	TYPES AND HABITATS Date:	Worksheet 10
	AT THE RESTAURANT (Role-play)	
W: Good mornin	g	
AB1: Good morr	ing	
W: Can I help yo	u?	
AB2: Yes, please	. Can I have the menu, please?	
W: Here you are		
AB1: Thank you		
W: What's for	unch?	
d	nner?	
AB2: Can I have	as a starter	
	main course please?	
	dessert	
AB1: Can I have	for me, please?	
W: Enjoy your n	eal!	
AB1&2: Thank	oul	
AB1: Can we ha	ve the bill, please?	
W: Here you are	Thank you for coming	
AB1&2: Very ni	ce, thank you, bye!!!	
W: Bye!		

Bàrbara Perolada

Escola Carles III







What do we do?

1. Put some droplets on the feather with the help of a dropper.

- 2. Observe the feather in the microscope.
- 3. Record your results.



What do we think will happen?

- Droplets roll down the feather and fall to the floor
- Droplets soak into the feather and disappear.
- Droplets stay on the feather.
- Droplets take a rounded shape

ANIMAL WORLD: TYPES AND HABITATS	0
Results	
What happened?	
 Droplets roll down the feather and fall to the floor 	
 Droplets soak into the feather and disappear. 	
 Droplets stay on the feather. 	
 Droplets take a rounded shape 	
Conclusion What have I learned?	

Bàrbara Perolada

V

Escola Carles III

▲

ANIMAL WORLD: TYPES AND HABITATS		3
Name:	Date:	_ Worksheet 13
1. Complete the table		
Bàrbara Perolada		Escola Carles III

VV

		-
ANIMAL WORLD: TYPES AND HABITA	TS	0
Nama	Data:	Workshoot 1/

Name:

Date:

1. Create your own aquatic bird.



Language support		
	legs	
	tail	
The	beak	are / is
	feet	

Bàrbara Perolada

Escola Carles III

IMAL WORLD: TYPES AND HABITATS	0
ne:	Date: Worksheet 1
Shape rounded	Have you got
-	
elongated	
Legs short back under the body	y centrally under the body long
long short	raised sloping down
Sector Sector	
Beak long short	thick thin
long short	
	Ser Star
Feet clawed	thin and long webbed
	X 🖌 🖌
bara Perolada	Escola Car

Name: _

Date:

Questions to answer:

1. What do you do to cope with different situations? (See worksheet 6)

2. Where do you eat (feed)?

I eat	on the surface	so I'm a	diver
	at the bottom		dabbler

3. What can you do?

	fly
I can / I can't	swim
	dive
	dabble

4. How can you communicate with the other aquatic birds? (See worksheet 13)

5. Ask your partner and write his/her answers.

My friend's aquatic bird!

Escola Carles III

	TYPES AND HABITATS		Wankahaat 16
me:		Date:	Worksheet 16
1. Complete	the chart using the information you remembe	r about habitats.	
Habitat	Temperature/weather	Main animals	Vegetation
Tra			
-			
372			
rbara Perolada		Escola Carles III	

◄ 4 ◄ -< ----< -< < < -------< < < < -◀ ◀

ANIMAL WORLD: TYPES AND HABITATS	õ
Name: Date:	Worksheet 17
Cut out these speech bubbles	
I can go for a	I love meat and
long time without water.	warm places.
swimming and gins	My white fur is thick and warm to
to breathe under water.	keep me insulated.
I like flying from one tree to another. I can find seeds around	i've got horns on my head. I eat grass and ferns.
them because it rains a lot.	
Bàrbara Perolada	Escola Carles II

ANIMAL WORLD: TYPES AND HABITATS



Date: _____



1. Guess the animals and habitats. Stick the bubbles onto the right animal and draw lines to match the animals with their habitat.













Bàrbara Perolada

There are many different types of trees. It's not very hot or very cold.

Animals always get fresh grass to eat because grass is everywhere.

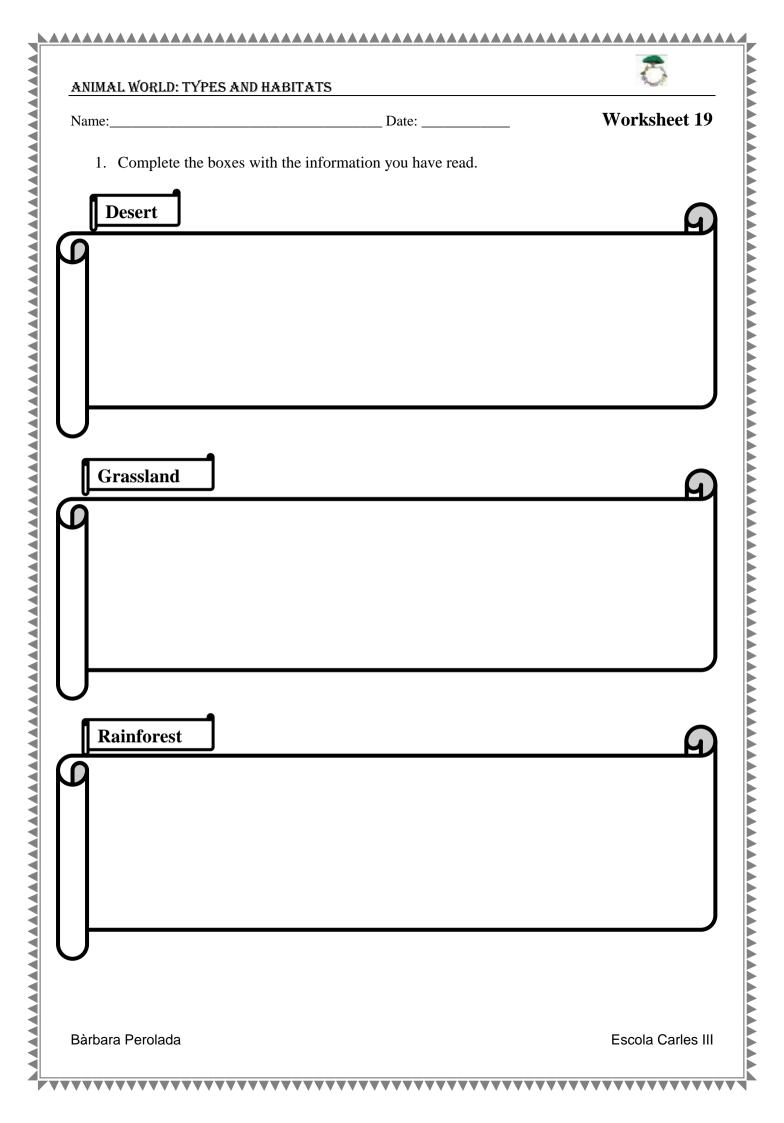
It rains a lot so it provides ideal conditions for a lot of animals and plants.

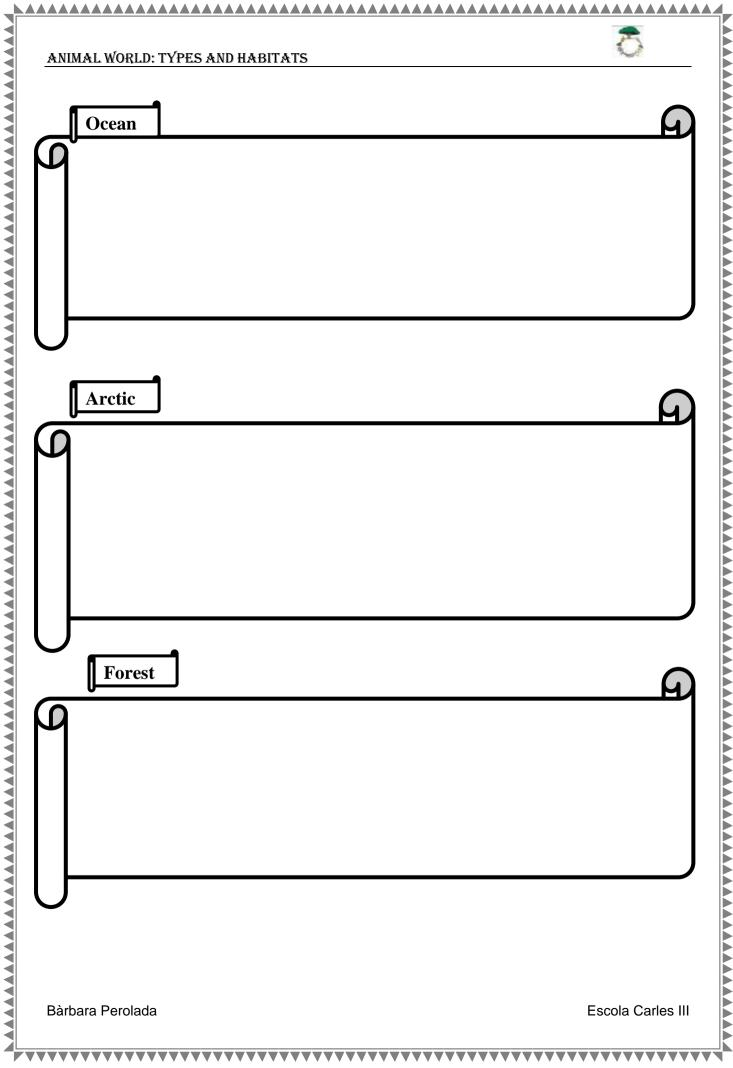
It doesn't rain a lot so not a lot of animals live there.

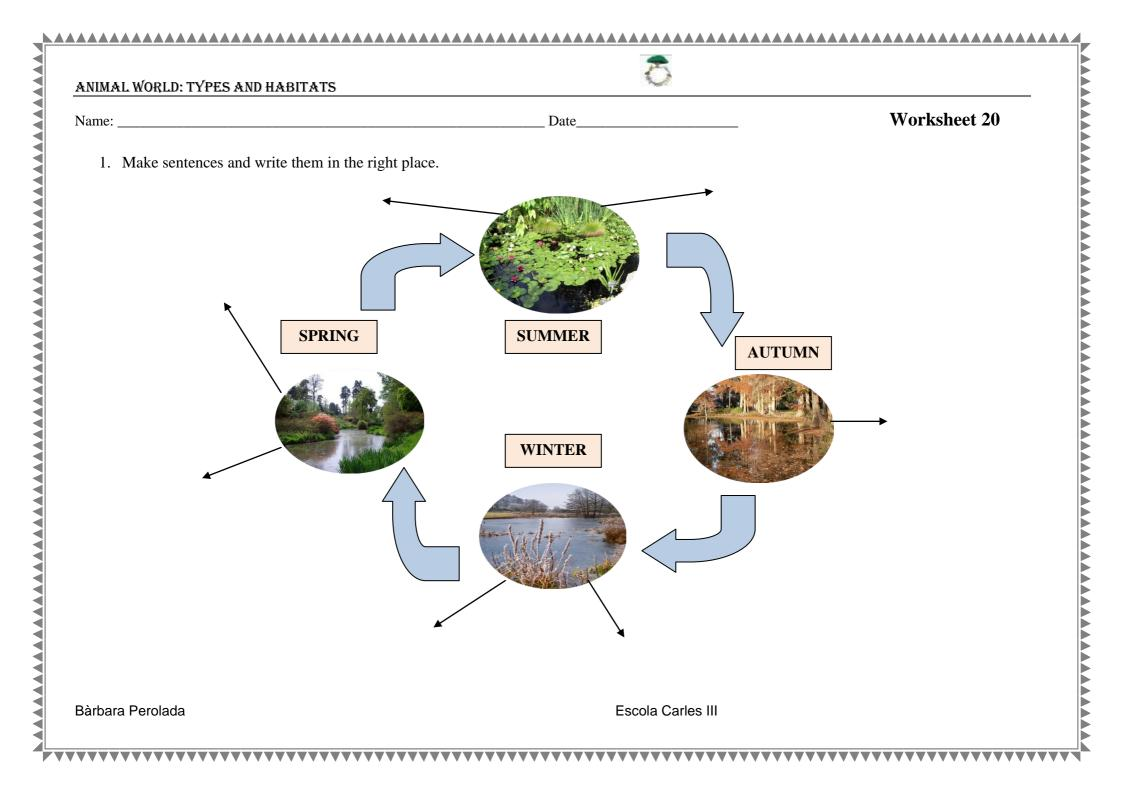
The winters are so long and dark. It's very cold and it snows a lot.

It's the biggest habitat in the world. Animals need special adaptations to live there.

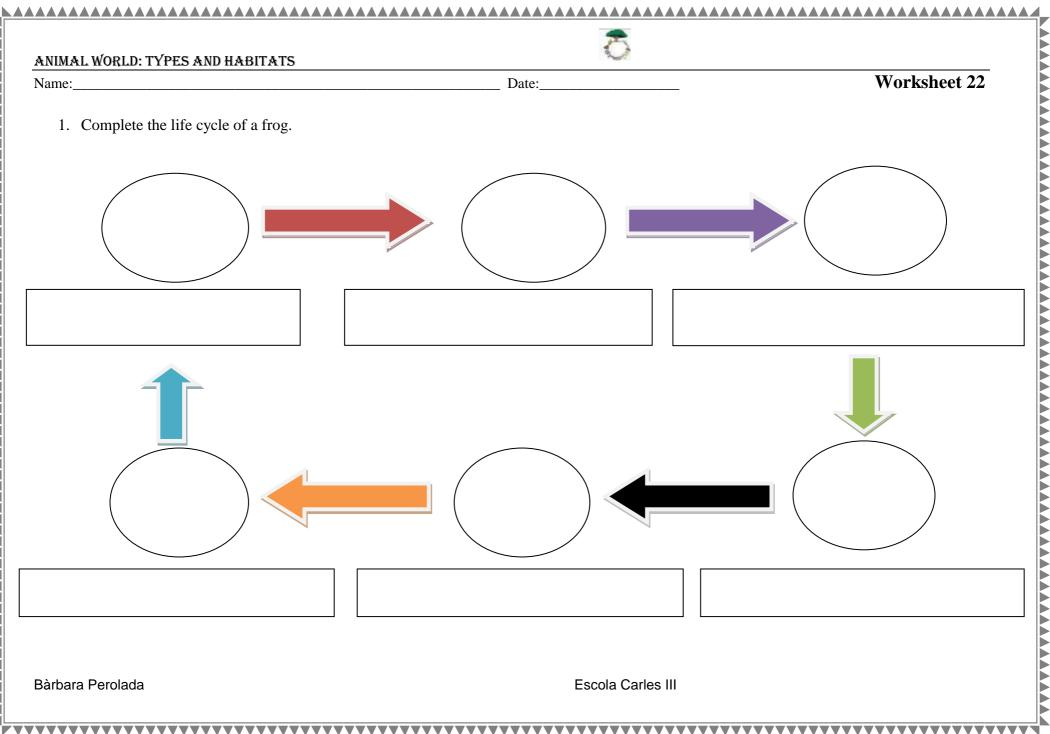
ANIMAL WORLD: TYPES AND HA	BITATS	5			
Name:	_Date:	: Worksl	Worksheet 19		
During the day it is very hot and during the night it is very cold.		They normally eat fish.On the surface it is we the bottom it is very controlOur habitat is the Arctic.Animals like warr	old.		
Our habitat is the desert.	Camels, snakes, insects, spidersare the mos common animals.	It is very cold and the winter is very long and dark.	It is very cold and the winter is very long		
Fish, whales, sharks and some invertebrates live in the ocean.	Camels store fat in their humps (for snakes eat other animals.	food) and Polar bears, reindeers, seals are the common animals.	most		
Camels don't need a lot of water to survive.	r Our habitat is the grassland. Ou	ur habitat is the forest. They like it because there are a different plants and places to lit			
Some of them have gills to brea under the water and fins to swin		Our habitat is the ocean. It rains almost every day			
They like living there because th keeps them warm.	Rabbits, foxes, squirrels, bears, birds are the most common ar		o a lot of		
Lions, zebras, elephants, antelop buffalosare the most common		· ·	sea creatures		
Crocodiles, monkeys, parrots, si	nakes are the most common animals.	In the rainforest, some animals eat others animals and other and also fruits	ers eat plants		
		Escola Carles III			





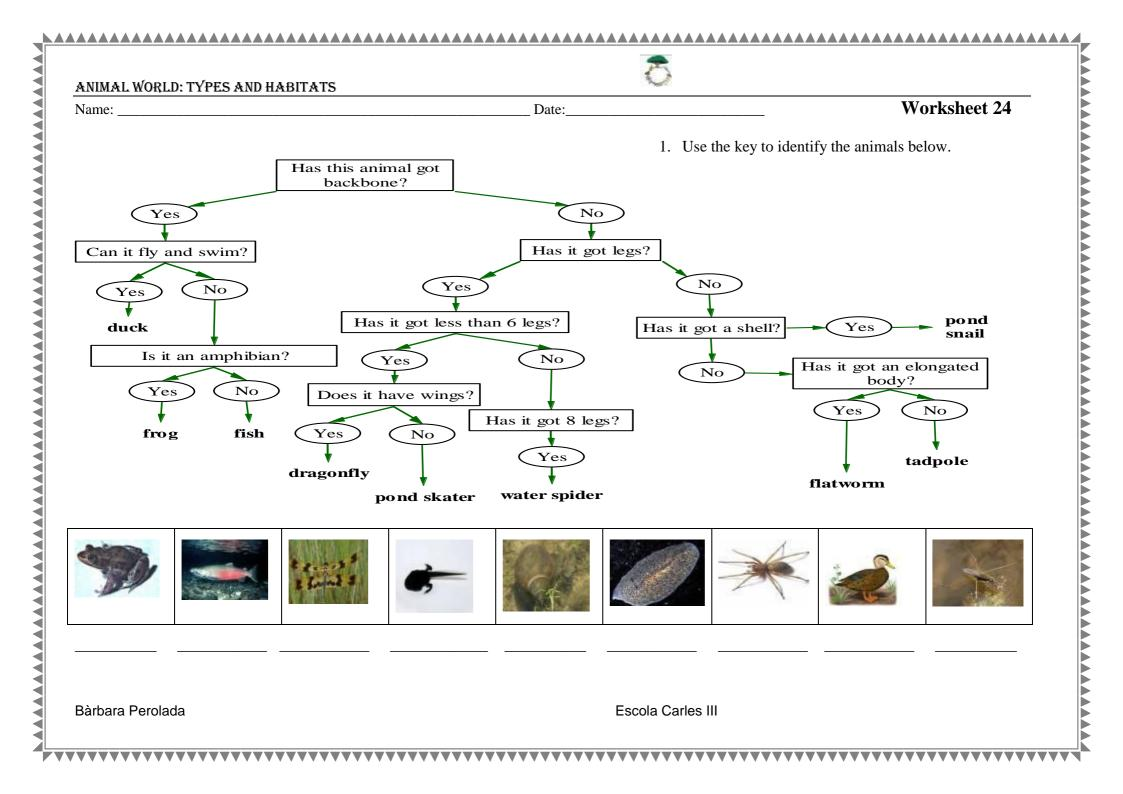


			<u>LA</u>	NGUAGE SUPPORT	Worksheet 21
In	wint spri sum autu	ng mer	animals plants	start thei continue continue prepare to have n	to grow. r life cycle. e growing e growing o hibernate. o leaves. r the warmer weather.
		less tha	LANGUAGE S kbone? n six legs? nt legs?	<u>UPPORT – Activity HOT S</u> Can you	SEAT fly and swim? swim?



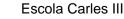
ANIMAL WORLD: TYPE		
	Date:	Worksheet 23
Dictate the text to	your partner and write the missing words.	
	<u>Life cycle of a frog (A)</u>	
Frogs are	e They spend their lives part in the water and part	t on the
Frogs lay their	in a pond. The eggs hatch into (baby frog	s). Tadpoles live in
he	A tadpole has a and no legs and	with gills. It eats
fro	om the water. It grows back legs and legs. It los	ses its tail and its
. Nov	w it looks like a very frog: froglet. It can live on the	e land and swim in
he	. The frogs breathe with lungs and insects. Now it's	s an frog
and it can lay _		
Bàrbara Perolada	Escola Carles III	

ANIMAL WORLD: TYPES a	AND HABITATS	õ	
		Date:	Worksheet 23
 Dictate the tex . 	xt to your partner and write the mis	ssing words.	
	Li	ife cycle of a frog (B)	
are amp	phibians. They spend the	neir lives part in the	and part on the land. Frogs
their egg	gs in a pond. The	hatch into tadpole	es (baby frogs) live
in the water. A t	adpole has a tail and n	no and breathes	with It eats plants from
the It	grows legs	and front legs. It loses i	its and its gills. Now it
looks like a very	small frog:	. It can live on the	and swim in the water. The
frogs	_ with lungs and eat in	sects. Now it's an adult f	rog and it can eggs.
Bàrbara Perolada		Escola Carles	s III

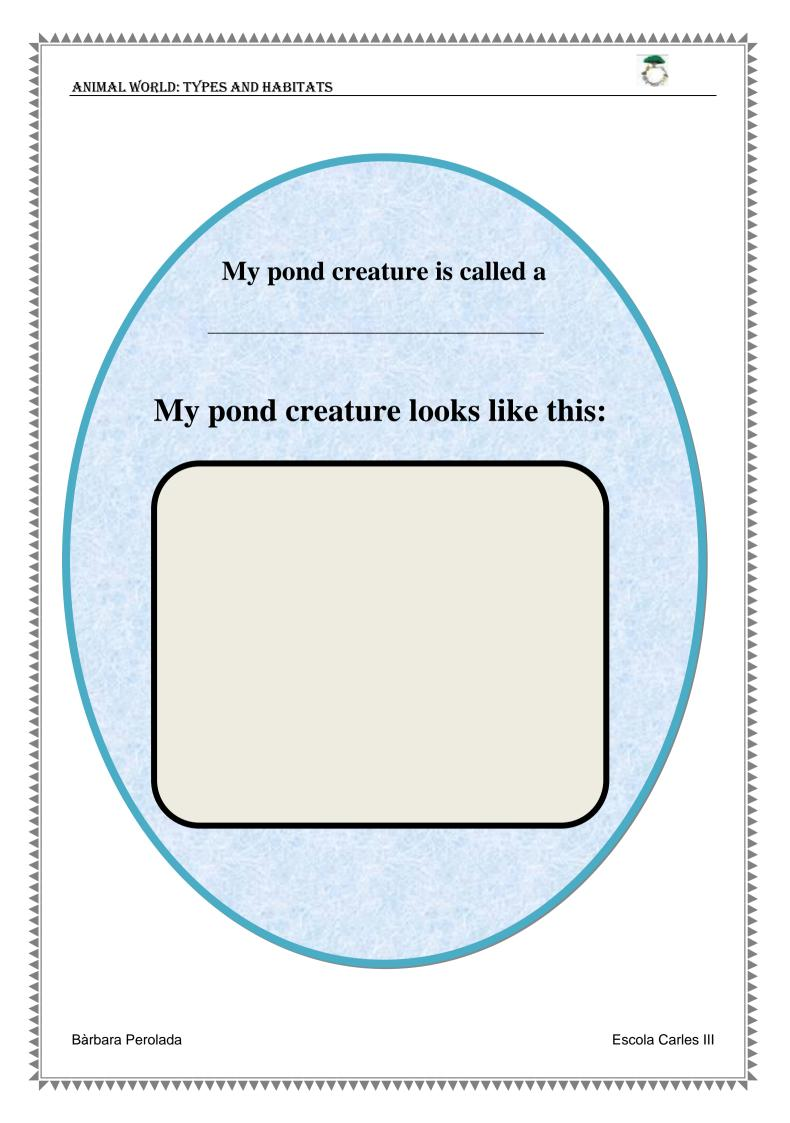


	ANIMAL WORLD: TYPES AND HA	BITATS
~~~~~~~~~~~~~~~~~~~~~~~~~~~~~~~~~~~~~~~	P	assport
		and the and the
		to
		pond
		world
	Name:	
	Date: _	
*****	Sea	son:
	Bàrbara Perolada	

.....



Worksheet 25

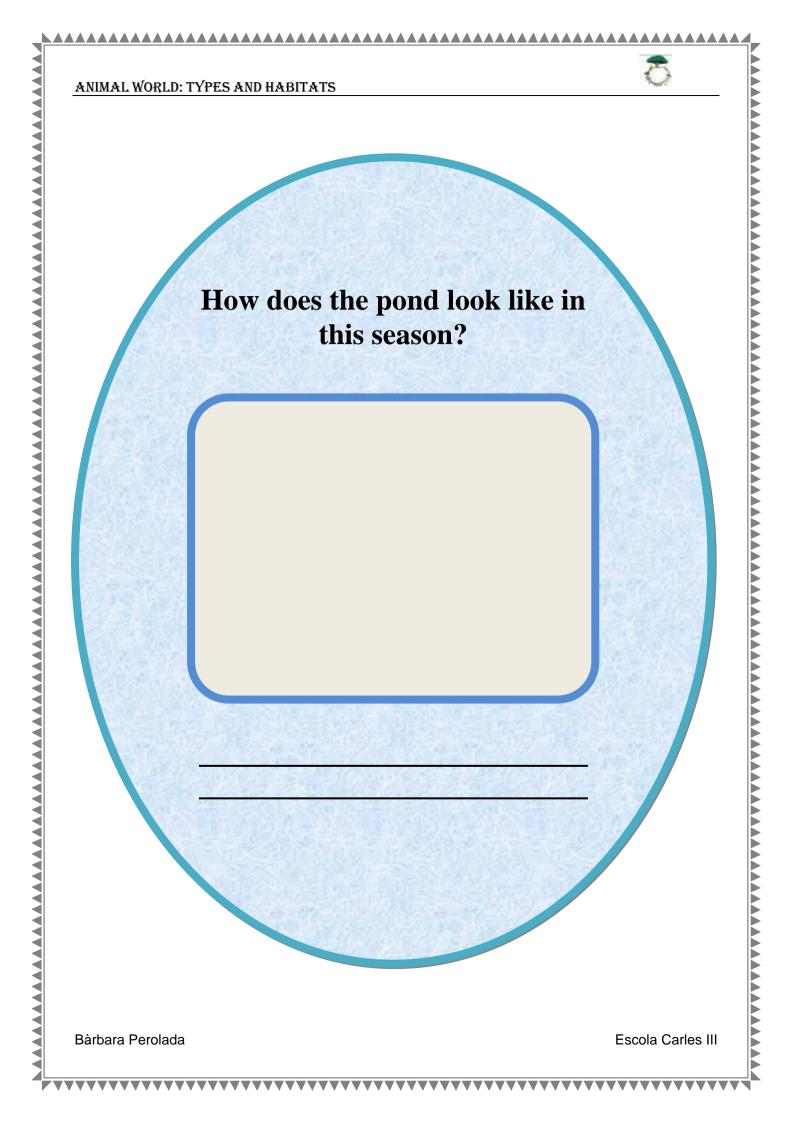


### **Details about my pond creature:**

Number of legs	
Colour	N. THE SALE
Shape (body)	
Size	
How does it	Contraction of the
move?	
What does it eat?	
Where does it	The Part of the Pa
live?	


Bàrbara Perolada

Escola Carles III

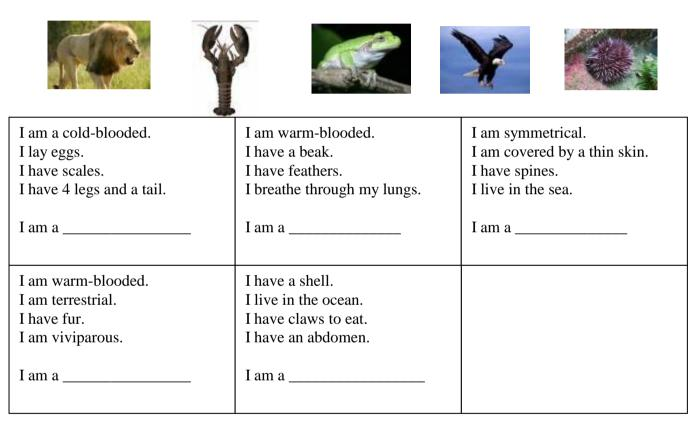


ANIMAL WORL	D: TYPES AND HABITATS		0
	Assessment Unit	1: Living thing	s: Animals W.26
Name:		_Date:	Group:
1. Write the	he differences between plants ar	nd animals. Use the sente	ences in the box.
They They	grow. They can move from can not move. They eat. They have roots in the ground. reat. They eat other living this	They reproduce.	ake their food. They die.
Animals			Plants
2. Write th	he name of these animals in the Vertebrates	correct place.	
	<u>Invertebrates</u>		
	lo they belong to?		
- The 	belongs to the belongs to the	group. group.	
Bàrbara Perola			Escola Carles III

3. Complete the chart with six examples:



4. Use the pictures bellow to solve these clues to find out who is who. Create yours.



5. Complete this text with the words in the box.

backbone (2) - snail- spines- fish- jellyfish- legs- coral-slug- gills- scales- cells

Animals can be divided into two groups: animals with ______and without ______. Sponges consist of ______ Two examples of cnidarians are: ______ and _____. Worms have no ______ and the starfish has got arms or ______. Some molluscs live on land such as ______ and _____. Crocodiles have their body covered with ______ like the ______. These have also ______ for breathing.

Bàrbara Perolada

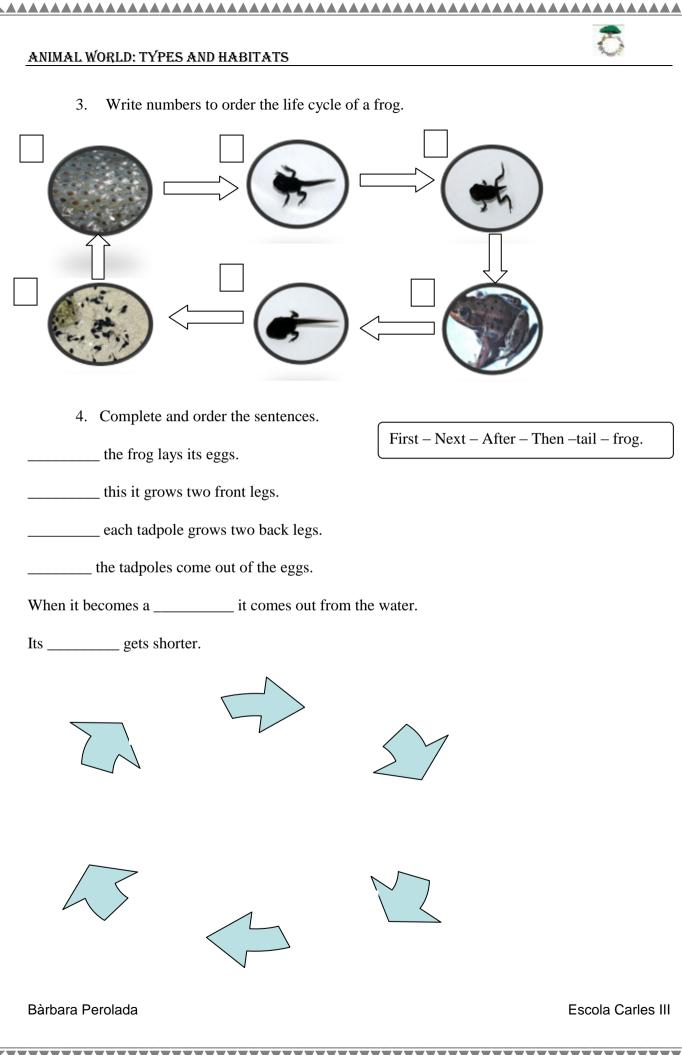
0

ANIMAL WORLD: TYPES AND HABITATS							
Assessment Unit	3: Habitats	: The pond					
Name: I			W.27				
1. Choose the correct words and write	them in the spaces	s in the sentences.					
1. A is a place where it is very ho	ot.	desert/river					
2. The water in the ocean is	_·	hot/salty					
3. Arctic is a very place.		hot/cold					
4. A forest will have plenty of strong		trees/grass					
5. Grasslands usually have a lot of		grass/water					
6. In the rainforest it almost eve	ry day.	rains/snows					
7. Whales and dolphins breathe air but live in the oceans/Arctic							
<ol> <li>Complete each sentence with the con</li> <li><u>In Spring</u></li> <li>Animals in the pond</li> </ol>	rect ending, A-G A. have no lea	VAS					
Plants	B. prepare to h						
In Summer	D. prepare to r	noemate.					
The pond	C. save their e	nergy for the warmer	weather.				
In Autumn							
The weather	D. is very busy	y					
Some animals	E. begin to gro	)W					
In Winter							
Many animals	F. start their li	fe cycle					
Trees	G. is cold and	it rains.					

Bàrbara Perolada

***

Escola Carles III



ANIMAL WORLD:	TYPES AND HABITATS			õ
5. Write	the names of these anim	nals. Then desc	ribe one of them.	
te same				
	Name:			
	Source of food:			
	Ways of moveme	ent:		
	Food:			

. . . . . . . . . . . . . . .

. . . . . . . .

. .

. . . . . . . . . . .

Bàrbara Perolada

***

****

Escola Carles III

VV