


Ε	R	L	L	N	С	Ε	0	L	N	0	D	K	С
Н	Υ	0	Α	В	G	N	0	Н	N	G	В	U	Н
С	Ε	R	D	N	T	Ε	S	Ε	N	I	Н	С	0
С	Α	С	D	U	M	P	L	I	N	G	I	Α	P
U	T	0	N	D	R	Α	G	0	N	Α	Α	R	S
Ι	С	S	S	S	I	Ε	С	I	R	Ε	Т	R	T
F	0	R	Т	U	N	Ε	С	0	0	K	I	Ε	Ι
N	S	N	Ι	N	Ε	R	Α	N	U	L	R	I	С
Α	T	0	0	0	R	0	Α	Ε	Α	0	N	D	K
E	0	R	L	0	R	Ε	R	Α	E	Y	W	E	N
Α	0	Α	С	0	N	Α	T	0	0	G	С	R	0
L	0	N	R	N	Т	U	R	N	R	С	0	Ε	L
R	I	G	Α	Α	Α	U	L	S	Α	Т	Υ	G	0
G	В	E	I	0	S	N	S	N	W	L	Н	Н	Α

LUNAR HONG BAO ORANGE DRAGON LOTUS
FORTUNE COOKIE
CHOPSTICK
DUMPLING

NEW YEAR RICE CHINESE LANTERN

Create Your Own Red Envelope (Hong Bao)

1.Cut out the entire envelope template. **2.**Fold the flaps marked A and B. **3.**Glue flaps to the inside back of the envelope (so the A & B flaps do not show). **4.**Put a special message or note inside and fold down the Happy New Year Flap!




SPY Chinese New year






LET'S DRAW!


















Happy Chinese New Year!





Year of the Tiger